Theory Crossover Information



The Keyboard Harmony crossover period will be in effect through June 2018.

During the crossover period, two separate Keyboard Harmony examination papers will be offered for each level: one based on the *Theory Syllabus*, 2009 Edition and the other on the *Theory Syllabus*, 2016 Edition. Upon arriving at their examination, each student will be given the appropriate paper to match their preparation. Students are responsible for knowing which syllabus they have used for preparation.

The following is an example of a Level 10 Keyboard Harmony examination based on the *Theory Syllabus*, 2016 Edition requirements.

Additional examples based on the *Theory Syllabus*, 2016 Edition requirements will be provided in the Official Examination Papers, 2017 Edition booklets, available for purchase in August 2017.

For examples of Keyboard Harmony examinations based on the *Theory Syllabus*, 2009 Edition requirements, consult the *Official Examination Papers*, 2015 Edition.

Total Marks

Level 10 Keyboard Harmony



		ent's Na	ame:				Con	firmation	Number	
1. Improphrase contribute to the	rovise a four- ses. One ans rasting perio e given phra	ise and b	e conseque uld demon consequer pass notes a	nt (ansv sstrate a nts shou nt the ca	ver) to <i>ee</i> parallel ld modu dences.	<i>ich</i> of th period v late to a	e two gi vhile the n appro	ven an e other priate ş	tecedent should (goal key.	t (questic demonst . Add a b
	Mod	lerato								0.
	* 									
)	3									
Fyamin	er's Comm	ents:					I			
		etto								
	Allegre									
	Allegre		#0#0							0
	Allegre		# # # # # # # # # # # # # # # # # # # #							0
9:	Allegre		# # # *							
9:	# 4									
9:	# 4									


Practice Paper 1

15

5	2. Play a sequence of descending fifths using diatonic 7th chords in the key specified by the
	examiner (major and minor keys up to <i>three</i> sharps or flats).

Examiner's Comments:		

3. Play the following chord progression in keyboard style using the given melody.




Examiner's Comments:				


Practice Paper 1

Examiner's Comments:

25

4. Add alto and tenor parts in keyboard style to the given soprano and bass. Follow the given figured bass symbols.






Practice Paper 1


20

5. Create an accompaniment for the following melody, observing the given *root/quality chord symbols*.



Practice Paper 1

6. a. The following passage begins in B minor and modulates to F sharp minor. Play the passage, indicating the *functional chord symbol* for each chord after you play it.



b. Name the type of sequence used in measure 1.

Examiner's Comments:		

Practice Paper 1

15


= 751 € 11 •	1	O 1:	O 1	
7. The following	movement by	Cornelius	Caurlitt is	in sonata torm.
,, 1110 10110 ,, 1119		00111011010	O 6411110 10	iii ooiiata roriiii

- a. Analyze the movement by indicating the measure numbers for the following elements.
 - i. Primary key
 - ii. Exposition. In the exposition, indicate:
 - theme 1
 - bridge (transition)
 - theme 2
 - codetta (close)
 - iii. Development. In the development, indicate:
 - dominant preparation
 - iv. Recapitulation. In the recapitulation, indicate:
 - theme 1
 - bridge (transition)
 - theme 2
 - codetta (close)
- **b.** Name the key at each of the following measures.
 - measure 1 (primary key)
 - measure 23
 - measure 47
 - measure 49
 - measure 62
 - measure 84
- c. Identify the source of the material in each of the following passages by giving the measure numbers at which it first occurred.
 - measure 47 to measure 54 (downbeat)
 - measure 54 to measure 61

Examiner's Comments:















Level 10 Keyboard Harmony Practice Paper 1

